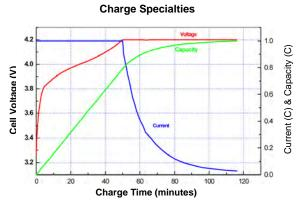


## MODEL: LP053048 CHEMICSTRY: LITHIUM-ION SYSTEMS: LITHIUM-ION RECHARGEABLE

GENERAL SPECIFICAT	TIONS		
Rated Working Voltage:	3.7V @0.2CmA	Charging Voltage:	4.20V ± 0.05V
Rated Capacity:	760mAh @0.2CmA discharge	Maximum Charge Current: 1CmA Standard Charge Method: Constant Current/Constant Voltage (CC/CV	
Cycle Life:	≥ 80% Initial Capacity@400th cycles		Constant Current/Constant Voltage (CC/CV) Current 0.5CmA Voltage 4.2V
Internal Impedance:	≤ 70mΩ		End Current 20mA
Weight of Bare Cell:	17g Approx.	Maximum Discharge Current: 2CmA	
Dimension (max.):	T5.4mm x W29.9mm x H48.0mm	Standard Discharge:	Constant Current (CC) Current 1CmA End Voltage 3.0V
Operating Temperature:	Charge 0°C / +45 °C Discharge -20°C / +60°C		1 month -20°C / +45 °C 6 months -20°C / +35 °C
CAUTIONS			
Avoid over-charging: charging voltage must not be over 4.25V. Charging temperature shall be at 0°C ~ +45°C range. No reverse charging.		Discharge current must be below 2CmA/cell. Discharge end voltage must be over 2.75V. Discharge temperature range shall be at -20°C ~ 60°C.	

## **PERFORMANCE**



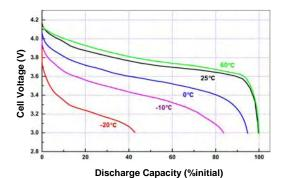
Charge: CC/CV, 0.5CmA, 4.2V, 20mA cut-off at RT.

**Temperature Specialties** 

## 4.2 4.0 3.8 3.6 3.6 3.6 3.2 3.0 2.8 20 40 60 80 100 Discharge Capacity (%nominal)

**Discharge Specialties** 

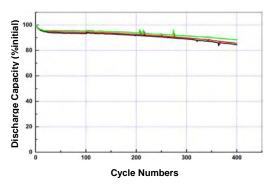
Charge: CC/CV, 0.5CmA, 4.2V, 20mA cut-off at RT. Discharge: CC, 3.0V cut-off at RT.



Charge: CC/CV, 0.5CmA, 4.2V, 20mA cut-off at RT. Discharge: CC, 3.0V cut-off.

CC - Constant Current CV - Constant Voltage





Charge: CC/CV, 0.5CmA, 4.2V, 20mA cut-off at RT. Discharge: CC, 1CmA, 3.0V cut-off at RT.

RT - Room Temperature

Product specifications are subject to change without prior notice. Please contact BiPOWER for update information.